

Project name:

Fixture type:

Date:

4" LED Adjustable Gimbal Insert

ELCO Lighting's inserts are engineered with energy-efficient LED technology that produces even illumination with an incredible 93+ CRI. Designed to be used for New Construction, Remodel, and Retrofit applications, these inserts are rated for a life of 50,000 hours, and meet the Title 24 and Energy Star requirements. Suitable for IC and Non-IC housings manufactured by ELCO or others.



Features

- Fits ELCO 4" Dedicated LED Recessed Housings.
- Die-Cast construction provides lasting durability.
- 25° Tilt, 358° rotation.
- Energy Star Certified
- Title 24 JA8-2019 Compliant
- Life Span of 50,000 hours L70.

Specifications

Wattage	9W - 12W	
Lumens	700 lm - 1000 lm	
Voltage	120V	
Color Temp.	2700K, 3000K, 3500K, 4000K, 5000K	
Dimmable	Triac/ELV	
Lamp Type	LED	
Beam Angle	60 ^o	
CRI	90+	
Power Factor	>0.9	
Damp Location Listed		

Options



EL41627 Dimensions

Technical Details

Optics: Frosted polycarbonate lens diffuses light evenly throughout while reducing glare with LED Array technology.

Construction: For use in IC and non-IC housings. Diecast construction for lasting quality and greater heat dissipation. High quality powder coat finish preventing rust and paint cracking.

Installation: Includes PSA30 medium base adapter for retrofitting existing housings. Quick connect for use with ELCO housings EL490ICA, EL490RICA, EL492ICA, EL492RICA, EL49FICA. Can be used in IC and non-IC housings.

Electrical: Driver connects to 120V power supply. High Efficiency driver with a power factor > 0.9. Start time of less than .75 seconds.

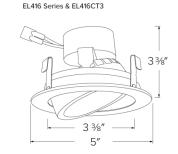
LED Technology:

- Extremely accurate color rendering with 93+ CRI.
- Lumen Maintaince of 50,000 hours L70 Life based on LM80 standardized test results.
- Superior Thermal Management by utilizing integral heat sink.
- Instant On to Full Brightness. No LED pixellation.

Dimmability: Works with 120V Triac and ELV type dimmers . Dims down to 10%. For full list of dimmers refer to the Dimmer Compatibility List.

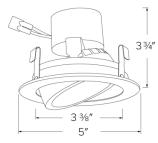
Listings: UL Listed for Damp Location. RoHS Compliant. Energy Star Certified. Title 24 JA8-2019 Compliant

Warranty: ELCO Products are built to last with a 5-year Limited Warranty.



EL416CT5 Dimensions

EL416CT5



Product Numbers

ltem	Lamp type	Lumens	сст	Watts	Voltage	Dimming	Beam Angle	Finist
EL416CT5W	LED	700 lm	2700K, 3000K, 3500K, 4000K, 5000K	9W	120V	Triac/ELV	60º	White
416CT5B	LED	700 lm	2700K, 3000K, 3500K, 4000K, 5000K	9W	120V	Triac/ELV	60º	Black
L416CT5BZ	LED	700 lm	2700K, 3000K, 3500K, 4000K, 5000K	9W	120V	Triac/ELV	60 ^º	Bronze
16HLCT5W	IED	1000 lm	2700K, 3000K, 3500K, 4000K, 5000K	12W	120V	Triac/ELV	60º	White

Product Number Builder Example: EL416CT5W

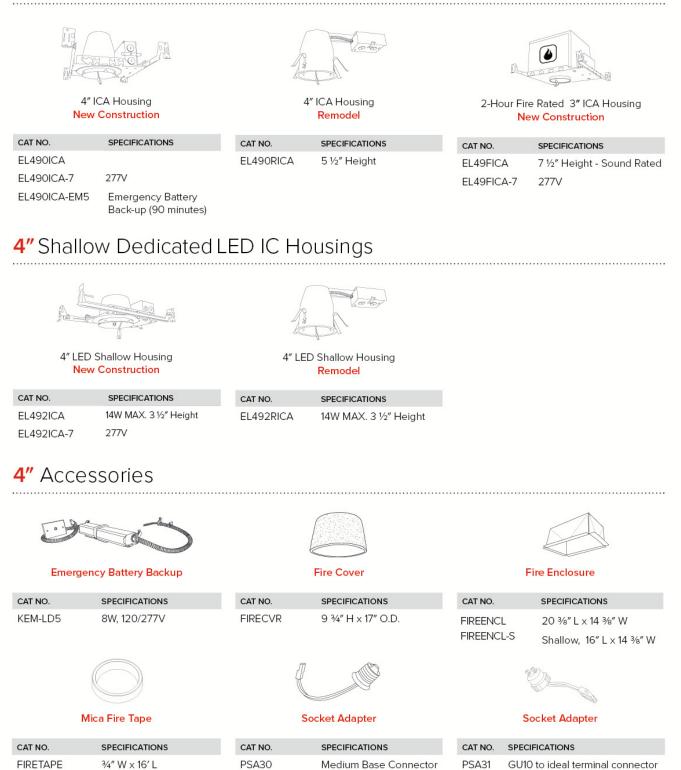
ELCO 4" Round Gimbal Insert	Color Temp/Lumen	Finish
EL416		
	27 2700K (620 lm)	W White
	CT5 2700K - 5000K (700 lm)	B Black
	HLCT5 2700K - 5000K (1000 lm)	BZ Bronze

Compatible Products



For use with 4" LED inserts

4" Dedicated LED ICA Housings

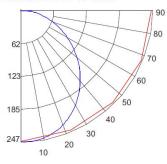


2042 E. Vernon Ave., Vernon, CA 90058 • Tel (323) 231-2600 Fax (323) 231-3200 • elcolighting.com

© ELCO Lighting 2022. All rights reserved • Rev. 29 Mar 2022 • ELCO Lighting reserves the right to make specification and design changes without notice.

PHOTOMETRIC REPORT

Product #: EL41627W Wattage/Lumens: 8.52W/ 642 lm Luminaire LPW: 75 Lm/W



CANDLE POWER SUMMARY		
Degrees Vertical	0°	
0	245	
5	244	
15	234	
25	215	
35	186	
45	152	
55	116	
65	79	
75	44	
85	11	
90	1	

ILLUMINANCE AT A DISTANCE

Distance to Target Plane	Footcandles Beam Center	Beam Diameter		
4'	15.3	10.1'		
6'	6.80	15.1 ′		
8'	3.83	20.2'		
10'	2.45	25.2'		

ZONAL LUMEN SUMMARY

Zone	Lumens	% Luminaire
0-30°	185.62	28.90
0-40°	299.00	46.60
0-60°	510.80	79.60
0-90°	640.68	99.80